# Dear customers! We are from Ukraine!





When you purchase licenses of YouControl services, you help maintain access to information for all society.

YouControl is currently one of the few reliable sources of information that contains data from official registers both as at the beginning of the war, contains previously deleted data and has new ones from all available reliable sources. We do our best to support the functionality of our services, ensure data protection and further work with it.

**Support Ukrainian business** - renew your YouControl license for next year. You are also investing in building our partnerships with you.

Go to payment

ТОВ "КУРЛАНД"

## LIMITED LIABILITY COMPANY "KURLAND"

Not in the process of dissolution



Included in the group ?

"Agroprosperis"













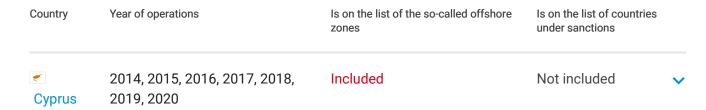
## Foreign economic activities\*

**Important.** These data can be obtained automatically directly to your accounting system. Find out more



### Operations with separate jurisdictions





## **Exports**



# 

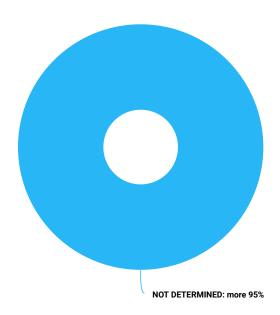
### Geography, export



EXPORT REVENUES IN 2021 Y.

2021 2020 2019 2018 2017





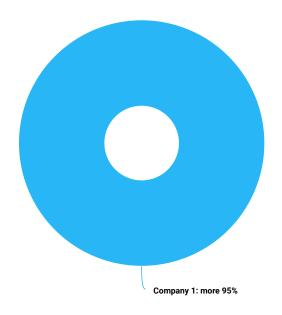
Country	EXPORT REVENUES	Contractors (quantity)	Operations (quantity)
NOT DETERMINED	10 000 000 - 15 000 000	up to 3	10 - 15

# TOP-10 contractors, export

**~** 

EXPORT REVENUES BY COMPANIES IN 2021 Y.

20212020201920182017





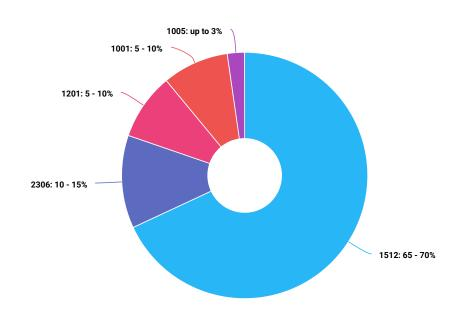
Contractors	EXPORT REVENUES	Operations (quantity)
Company 1 TRADING COLINTRY: NOT DETERMINED	10 000 000 - 15 000 000	10 - 15

## Categories of goods, export



#### EXPORT REVENUES IN 2021 Y.

20212020201920182017

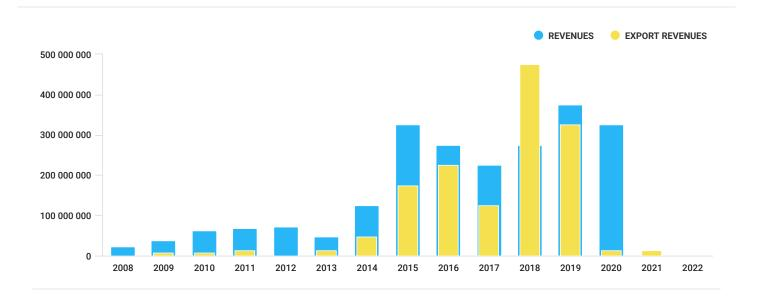


Ukrainian classification of commodities involved in FEA	Description	EXPORT REVENUES, UAH.	
1512	Sunflower-seed, safflower or cotton-seed oil and fractions thereof, whether or not refined, but not chemically modified	9 500 000 - 10 000 000	
2306	Oilcake and other solid residues, whether or not ground or in the form of pellets, resulting from the extraction of vegetable fats or oils, other than those of heading 2304 or 2305	1 500 000 - 2 000 000	^
1201	Soya beans, whether or not broken	1 000 000 - 1 500 000	

Ukrainian classification of commodities involved in FEA	Description	EXPORT REVENUES, UAH.
1001	Wheat and meslin	1 000 000 - 1 500 000
1005	Maize (corn)	300 000 - 350 000

#### Income, UAH





This analytical indicator shows the share of funds earned as a result of carrying out foreign economic activity in the revenues.

This diagram shows the level of contractor's dependence on the economic situation in the country and risks associated with the termination of export and import operations.

#### \* Note for users!



Analytical information of the "Foreign economic activity" section of the YOUCONTROL System is only advisory. The formation of this data, the streamlining and arrangement of its components, as well as the construction of functional links between it and/or databases (compilations) created on its basis, and/or other data is the result of the work of the special software.

Analytical information of the "Foreign economic activity" section does not replace the existing official information, does not establish any facts or circumstances of legal significance, and cannot be used as

expert, auditing, and other official conclusions.

The use of this data by any persons for making managerial, legal, financial, organizational, and any other decisions, actions (or inaction) is carried out by them solely at its discretion, and YOUCONTROL LLC is not responsible for their consequences.